

3. 3. Ethnic Background


	Response Percent	Response Count
White	88.9%	8
Black/African-American	0.0%	0
Asian	0.0%	0
Hispanic/Latino	0.0%	0
American Indian/Alaskan Native	11.1%	1
Native Hawaiian/Other Pacific Islander	0.0%	0
Two or more races	0.0%	0
	answered question	9
	skipped question	0

4. 4. Are you a U.S. citizen?

	Response Percent	
Yes	100.0%	9
No	0.0%	6 0
	answered question	n 9
	skipped question	0

5. 5. What is your residency classification at MSU?

	Response Percent	Response Count
In-state	77.8%	7
Out-of-state	22.2%	2
International	0.0%	0
	answered question	9
	skipped question	0





5. 5. What is your residency classification at MSU? answered question 9 skipped question 0

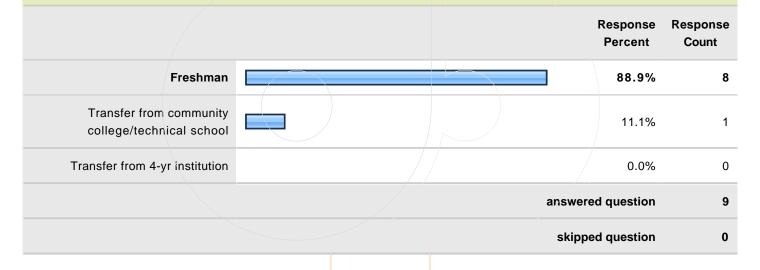
6. 6. Age			
		Response Percent	Response Count
24 or younger		100.0%	9
25-34		0.0%	0
35-44		0.0%	0
45 or older		0.0%	0
	answei	red question	9
	skipp	ed question	0
	<i>j j</i>		

7. 7. Has either of your pa	rents received a bachelor's degree?	
	Response Percent	Response Count
Yes	77.8%	7
No	22.2%	2
	answered question	9
	skipped question	0

8. 8. Has either of your parents received a degree from MSU?


	Response Percent	Response Count
Yes	44.4%	4
No	55.6%	5
	answered question	9
	skipped question	0

9. 9. What was your original entry status to MSU?



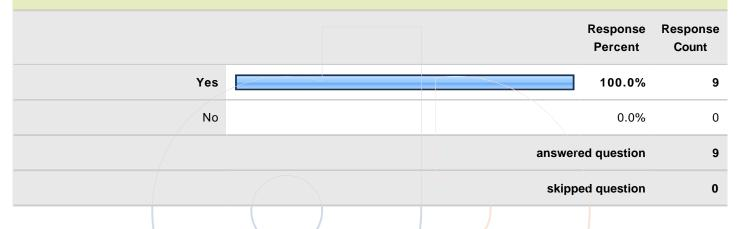
10. 10. How many credits were transferred?

	Response Percent	Response Count
12 or fewer	0.0%	0
13-30	0.0%	0
31-60	100.0%	1
Over 60	0.0%	0
	answered question	1
	skipped question	8



13. 13. In which Residential College are you a member?	
answered question	9
skipped question	0

14. 14. Have you ever received any type of Financial Aid while at MSU? (scholarships, grants, work-study, etc.)




15. 15. How many years will it take you to complete your degree from the point of your initial enrollment in college (including any time at a previous institution)?


	Response Percent	Response Count
Two	11.1%	1
Three	0.0%	
	answered question	9
	skipped question	0


16. 16. In what range does your grade point average fall?


	Resp Perc		Response Count
Less than 2.00		0.0%	0
2.00-2.50		0.0%	0
2.51-3.00	1	1.1%	1
3.01-3.50	1	1.1%	1
3.51-4.00	77	7.8%	7
	answered que	stion	9
	skipped que	stion	0












Stortev lais erah Airos. and Integrated 17. 17. Please identify the program/major in which you are earning a degree. If you have a double major, check both of your majors. (Note: Liberal Arts and Integrated Studies Students, check Liberal Arts or Integrated Studies. Do not check your field of study as a major.)


17. 17. Please identify the program/major in which you are earning a degree. If you have a double major, check both of your majors. (Note: Liberal Arts and Integrated Studies Students, check Liberal Arts or Integrated Studies. Do not check your field of study as a major.)

Television Production	0.0%	0
Theatre	0.0%	0
Wildlife & Conservation Biology	0.0%	0
	answered question	9
	skipped question	0

18. 20. What is the highest degree you eventually hope to receive?

		Response Percent	Response Count
Associate		0.0%	0
Baccalaureate		22.2%	2
Graduate		66.7%	6
Professional		11.1%	1
		answered question	9
		skipped question	0





22. 24. What time would you have preferred?

	Response Percent	Response Count
Late afternoon	0.0%	0
Evening	0.0%	0
Weekend	0.0%	0
During the day	0.0%	0
Online	0.0%	0
	answered question	0
	skipped question	9

23. 25. Which best describes the location where you completed the majority of your courses?

	Response Percent	Response Count
Murray	100.0%	9
Paducah	0.0%	0
Ft. Campbell	0.0%	0
Madisonville	0.0%	0
Hopkinsville	0.0%	0
Henderson	0.0%	0
Online	0.0%	0
Other (please specify)	0.0%	0
	answered question	9
	skipped question	0

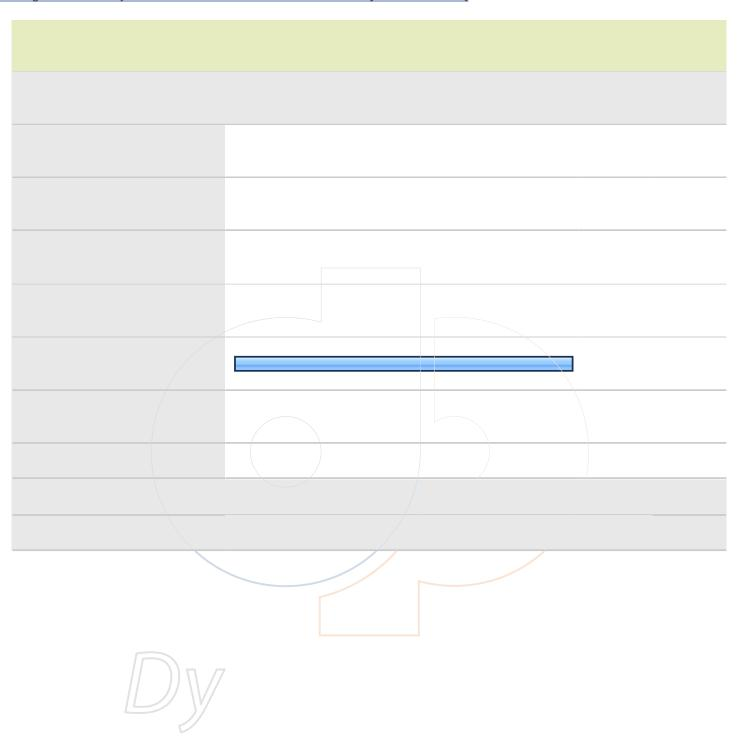
24. 26. Did you take any online courses while at Murray State?

	Response Percent	Response Count
Yes	55.6%	5
No	44.4%	4
	answered question	9
	skipped question	0

25. 27. Did it take you an extra semester or more to complete degree requirements at Murray State?

			Response Percent	Response Count
Ye	es		11.1%	1
N	0		88.9%	8
		answer	ed question	9
		skipp	ed question	0





26. 28. Why did it take you an extra semester or more? answered question 1 skipped question 8

27. 29. Did you have trouble getting any course(s) you needed while at Murray State?


	Response Percent	Response Count
Yes	22.2%	2
No	77.8%	7
	answered question	9
	skipped question	0

28. 30. Why did you have trouble getting the course?

	Response Percent	Response Count
The course was not offered the semester I needed it.	50.0%	1
The course was not offered at hours convenient to my work schedule.	0.0%	0
The course was not offered at hours suitable for my school schedule.	0.0%	0
All course sections were closed.	0.0%	0
I was unaware of the prerequisites for the course.	50.0%	1
	answered question	2
	skipped question	7

31. 33. Which statement best describes your experience with academic advising in your major/area?


	Respons Percent	-
Cannot judge; I did not make use of the opportunity.	0.09	% 0
I was satisfied with information my adviser provided.	77.89	⁄ ₀ 7
Advice was inaccurate, incomplete, or misleading.	22.29	% 2
My adviser was not available.	0.09	% 0
	answered question	n 9
	skipped questio	n 0





31. 33. Which statement best describes your experience with academic advising in your major/area?

9	answered question	
0	skipped question	



32. Questions 34-48 For each of these items, indicate the extent to which you were satisfied.


					I question	8
48. Computer, individual and group work spaces available within University Libraries (Waterfield, Pogue and Overby)	37.5% (3)	62.5% (5)	0.0% (0)	0.0% (0)	3.38	8
47. Access to on-hand or electronic library resources	37.5% (3)	62.5% (5)	0.0% (0)	0.0% (0)	3.38	8
46 Effectiveness of library personnel in meeting your information needs	25.0% (2)	75.0% (6)	0.0% (0)	0.0% (0)	3.25	8


33. Questions 49-55 University Studies is designed to offer you a broad base of skills and knowledge and to prepare you for upper division study. Please indicate how effective University Studies at Murray State was in helping you achieve these goals.

	Very effective	Effective	Ineffective	Very ineffective	Rating Average	Rating Count
49. Writing skills	50.0% (4)	37.5% (3)	12.5% (1)	0.0% (0)	3.38	8
50. Speaking skills	37.5% (3)	62.5% (5)	0.0% (0)	0.0% (0)	3.38	8
51. Critical thinking skills	87.5% (7)	12.5% (1)	0.0% (0)	0.0% (0)	3.88	8
52. Technology skills/computer skills	50.0% (4)	50.0% (4)	0.0% (0)	0.0% (0)	3.50	8
53. General knowledge in the liberal arts and sciences	50.0% (4)	37.5% (3)	12.5% (1)	0.0% (0)	3.38	8
54. International perspectives	37.5% (3)	50.0% (4)	12.5% (1)	0.0% (0)	3.25	8
55. Stimulation of interest in areas outside your chosen field of study	50.0% (4)	50.0% (4)	0.0% (0)	0.0% (0)	3.50	8
				answere	ed question	8
				skippe	ed question	1

34. Questions 56-89For each of these services, activities or programs that you used, please indicate the extent to which you were satisfied that they met your needs. For those that you did not use, mark the "Did Not Use" option.

	Very satisfied	Satisfied	Dissatisfied	Very dissatisfied	Did Not Use	Rating Average	Rating Count
56. African-American/Multiculturald	8q q 4 6.75	Tf 0.9892 0	0skipped qu40	0.9892 0 0 0.09	2 0tudisfiS	ograms .125	Td
					/		
2451.245).Tc - Td923ing					answered	d question	
					skippe	d question	2





36. 91. Which phrase best describes your opinion of Residential Colleges?

	Response Percent	Response Count
Not familiar with Residential Colleges	14.3%	1
Very positive	28.6%	2
Positive	57.1%	4
Negative	0.0%	0
Very negative	0.0%	0
	answered question	7
	skipped question	2

37. 92. When you graduate how many times will you have studied abroad during your university career?

	Response Percent	Response Count
None	28.6%	2
One	71.4%	5
Two	0.0%	0
Three or more	0.0%	0
	answered question	7
	skipped question	2

38. Questions 93-102 The University has formulated ten desired "Characteristics of the Murray State University Graduate." Please indicate how effective your MSU experience was in enhancing your abilities in each area.


	Very effective	Effective	Ineffective	Very ineffective	Rating Average	Rating Count
93. Engage in mature, independent and creative thought and express that thought effectively in oral and written communication;	50.0% (3)	50.0% (3)	0.0% (0)	0.0% (0)	3.50	(
94. Understand and apply the critical and scientific methodologies that academic disciplines employ to discover knowledge and ascertain its validity;	50.0% (3)	50.0% (3)	0.0% (0)	0.0% (0)	3.50	
95. Apply sound standards of information gathering, analysis and evaluation to reach logical decisions;	66.7% (4)	33.3% (2)	0.0% (0)	0.0% (0)	3.67	(
96. Understand the roles and applications of science and technology in the solution of the problems of a changing world;	50.0% (3)	33.3% (2)	16.7% (1)	0.0% (0)	3.33	(
97. Demonstrate a critical understanding of the world's historical, literary, philosophical and artistic traditions;	33.3% (2)	50.0% (3)	16.7% (1)	0.0% (0)	3.17	(
98. Understand the dynamics of cultural diversity, of competing econnc917 0 0 -0.98917 0 540 cm	n 0 0 m 409.438	3 l2l0 0 m 409.4	438 0 409.438	545.912 I 0 545	.912 l h W n	Q BT 0 0
				anowara	d question	
				answere	u question	

38. Questions 93-102 The University has formulated ten desired "Characteristics of the Murray State University Graduate." Please indicate how effective your MSU experience was in enhancing your abilities in each area.

100. Understand the importance of the behaviors necessary to maintain a healthy lifestyle;	33.3% (2)	66.7% (4)	0.0% (0)	0.0% (0)	3.33	6
101. Demonstrate mastery of a chosen field of study;	66.7% (4)	33.3% (2)	0.0% (0)	0.0% (0)	3.67	6
102. Value intellectual pursuit and continuous learning in a changing world.	66.7% (4)	33.3% (2)	0.0% (0)	0.0% (0)	3.67	6
				answered	I question	6
				skipped	I question	3









39. 103. What do you expect to do after you graduate?	
answered question	6
skipped question	3

40. 104. If you are already employed, how closely related is your job to your field of study?

	Respons Percent	-
Extremely close	33.30	% 2
Somewhat close	0.00	% 0
Somewhat different	0.00	% 0
Extremely different	0.00	% 0
I cannot determine	0.00	% 0
Does not apply	66.79	% 4
	answered question	n 6
	skipped questio	n 3



41. 105. If you intend to work full-time, what do you expect your salary to be?

	Response Percent	Response Count
Above \$75,000	16.7%	1
\$65,000 - \$75,000	0.0%	0
\$55,000 - \$64,999	0.0%	0
\$45,000 - \$54,999	16.7%	1
\$35,000 - \$44,999	16.7%	1
\$25,000 - \$34,999	0.0%	0
Below \$25,000	0.0%	0
Does not apply	50.0%	3
	answered question	6
	skipped question	3



41. 105. If you intend to work full-time, what do you expect your salary to be? answered question 6 skipped question 3


42. 106. If you intend to continue your education, please indicate which statement best describes the institution you will attend.

	Response Percent	Response Count
Murray State University	33.3%	2
University/College in Kentucky	0.0%	0
University/College outside Kentucky	50.0%	3
Does not apply	16.7%	1
	answered question	6
	skipped question	3

43. 107. "I would recommend Murray State University to a prospective student."

	Response Percent	Response Count
Strongly agree	50.0%	3
Agree	50.0%	3
Disagree	0.0%	0
Strongly disagree	0.0%	0
	answered question	6
	skipped question	3

study as a major.)	e program/m ck both of y	najor in whic our majors.	h you are ea (Note: Liber	arning a degreal al Arts and In	ee. If you tegrated



٩	feative \	Ministra	(A TIME)	h d ~ r~	h:n
١	THHIIVE	ANGHIDU.		aciers	mo

45. 17. Please identify the program/major in which you are earning a degree. If you have a double major, check both of your majors. (Note: Liberal Arts and Integrated Studies Students, check Liberal Arts or Integrated Studies. Do not check your field of						
study as a major.)						
		answered question				

