

. 3. Ethnic Background			
		Response Percent	Respor Coun
White		97.7%	
Black/African-American		2.3%	
Asian		0.0%	
Hispanic/Latino		0.0%	
American Indian/Alaskan Native		0.0%	
Native Hawaiian/Other Pacific Islander		0.0%	
Two or more races		0.0%	
	answe	ered question	
	skip	ped question	

4. 4. Are you a U.S. citize	n?			
			Response Percent	Response Count
Yes			100.0%	43
No			0.0%	0
		answer	ed question	43
		skipp	ed question	0

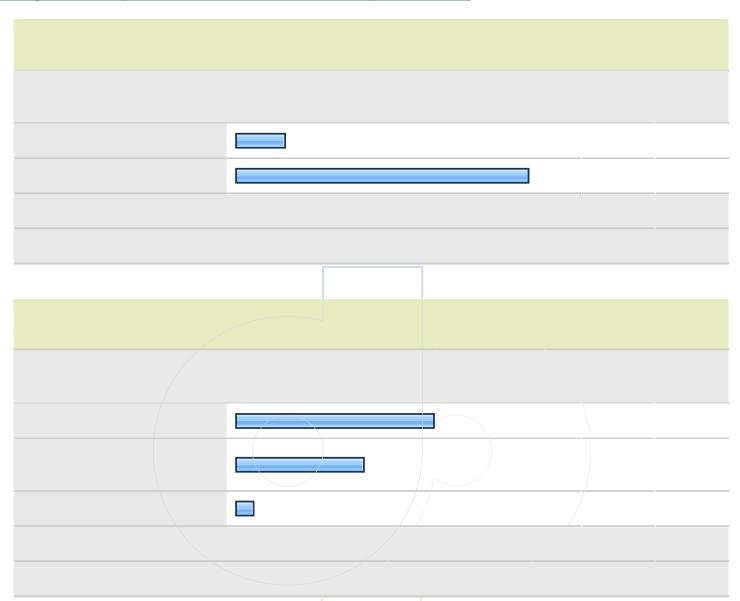
5. 5. What is your residency classification at MSU?	
Response Percent	Response Count
In-state	31
Out-of-state	12
International 0.0%	0
answered question	43
skipped question	0
Dy	

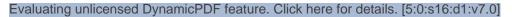
5. 5. What is your residency classification at MSU?	
answered question	43
skipped question	0

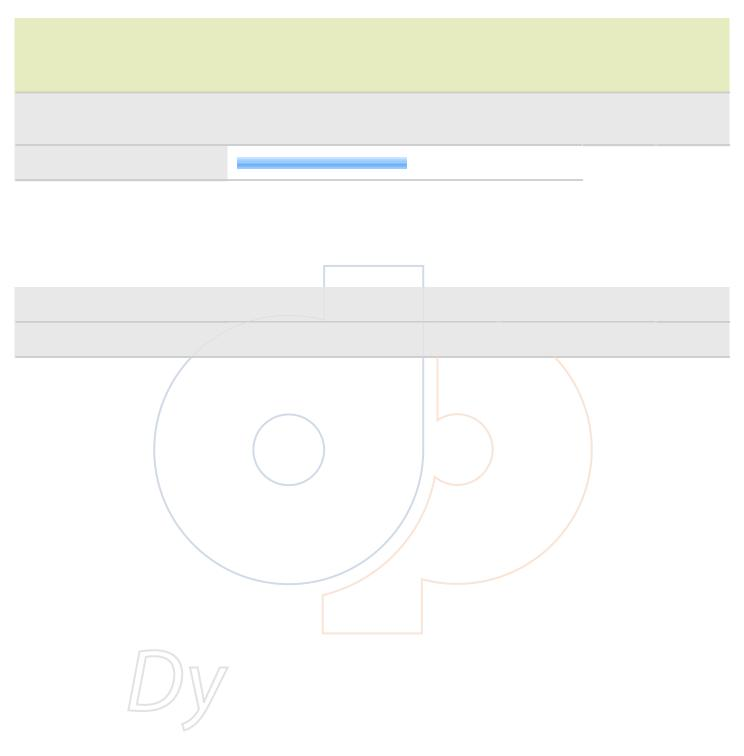
6. 6. Age			
		Response Percent	Response Count
24 or younger		81.4%	35
25-34		11.6%	5
35-44		7.0%	3
45 or older		0.0%	0
	answei	ed question	43
	skipp	ed question	0
		1	

7. 7. Has either of your parents received a bachelor's degree?

Response Percent	Response Count
Yes 51.2%	22
No 48.8%	21
answered question	43
skipped question	0

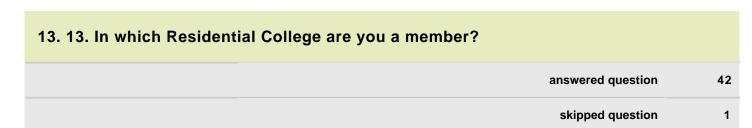


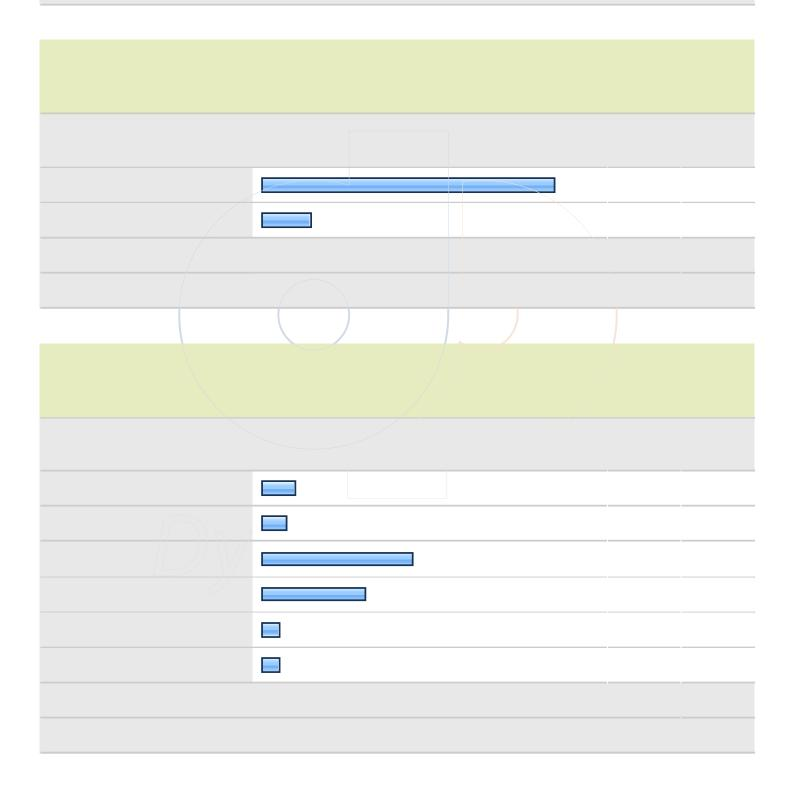




13. 13. In which Residential College are you a member?

		Response Percent	Response Count
Do not know		11.9%	5
Clark College		21.4%	9
Elizabeth College		11.9%	5
Franklin-Springer Colleges		14.3%	6
Hart College		9.5%	4
Hester College		2.4%	1
Regents College		7.1%	3
Richmond College		14.3%	6
White College		7.1%	3
		answered question	42
		skipped question	1





16. 16. In what range does your grntg6re 20.126 I 0 20.126 e does yououououo avera20.fa
Dy

		Response Percent	Response Count
Accounting		0.0%	0
Advertising		0.0%	0
Agricultural Science & Technology (associate's)		0.0%	0
Agricultural Science (bachelor's)		0.0%	0
Animal Technology/Animal-Equine		0.0%	0
Animal Technology/Vet Tech, Pre-Vet		0.0%	0
Applied Physics		0.0%	0
Art		0.0%	0
Athletic Training		0.0%	0
Biology		0.0%	0
Business Administration (associate's)		0.0%	0
Business Administration (bachelor's)		0.0%	0
Career & Technical Education (associate's)		2.3%	1
Career & Technical Education (bachelor's)		4.7%	2
Chemistry		0.0%	0
Civil Engineering Technology (associate's)		0.0%	0
	answered	d question	43
	skipped	d question	0

Civil Engineering Technology (bachelor's)		0.0%	0
Communication Disorders		0.0%	0
Community Health		0.0%	0
Computer Information Systems		0.0%	0
Computer Science		0.0%	0
Creative Writing (BFA)		0.0%	0
Criminal Justice		0.0%	0
Economics		0.0%	0
Electromechanical Engineering Technology		0.0%	0
Elementary School Education		16.3%	7
Engineering Graphics & Design		0.0%	0
Engineering Physics		0.0%	0
English		0.0%	0
English Education (TESOL)		0.0%	0
Exercise Science		0.0%	0
Finance		0.0%	0
French		0.0%	0
General Studies (associate's)		0.0%	0
Geosciences		0.0%	0
German		0.0%	0
	answere	ed question	43
	skipp	ed question	0


		skippe	d question	0
		answere	d question	43
Mathematics			2.3%	1
Marketing			0.0%	0
Manufacturing Technology			0.0%	0
Management			0.0%	0
Logistics & Supply Chain Management			2.3%	1
Liberal Arts			0.0%	0
Learning & Behavior Disorders			30.2%	13
Journalism			0.0%	0
Japanese			0.0%	0
International Studies	/		0.0%	0
International Business			0.0%	0
Interior Design			0.0%	0
Interdisciplinary Early Childhood Education			0.0%	0
Integrated Studies (BIS)			0.0%	0
Industrial Technology (associate's)			0.0%	0
History			0.0%	0
Health Information Administration			0.0%	0
Health & Physical Education			4.7%	2
Graphic Communications Media			0.0%	0




	skipped question	0
	answered question	43
Wildlife & Conservation Biology	0.0%	0
Theatre	0.0%	0
Television Production	0.0%	0

18. 20. What is the highest degree you eventually hope to receive?

			Response Percent	Response Count
Associate			2.3%	1
Baccalaureate			7.0%	3
Graduate			74.4%	32
Professional			16.3%	7
		answere	ed question	43
		skippe	ed question	0
(/)) \ //				





22. 24. What time would you have preferred?

Response Count	Response Percent	
0	0.0%	Late afternoon
1	20.0%	Evening
0	0.0%	Weekend
4	80.0%	During the day
0	0.0%	Online
5	answered question	
38	skipped question	

23. 25. Which best describes the location where you completed the majority of your courses?


		esponse Percent	Response Count
Murray		86.0%	37
Paducah		7.0%	3
Ft. Campbell		0.0%	0
Madisonville		4.7%	2
Hopkinsville		0.0%	0
Henderson		0.0%	0
Online		2.3%	1
Other (please specify)		0.0%	0
	answered o	question	43
	skipped o	question	0

24. 26. Did you take any online courses while at Murray State?

		Response Percent	Response Count
Yes		76.7%	33
No		23.3%	10
	answe	red question	43
	skip	ped question	0

25. 27. Did it take you an extra semester or more to complete degree requirements at Murray State?

Yes	44.2%	19
No	55.8%	24
	answered question	43
	skipped question	0



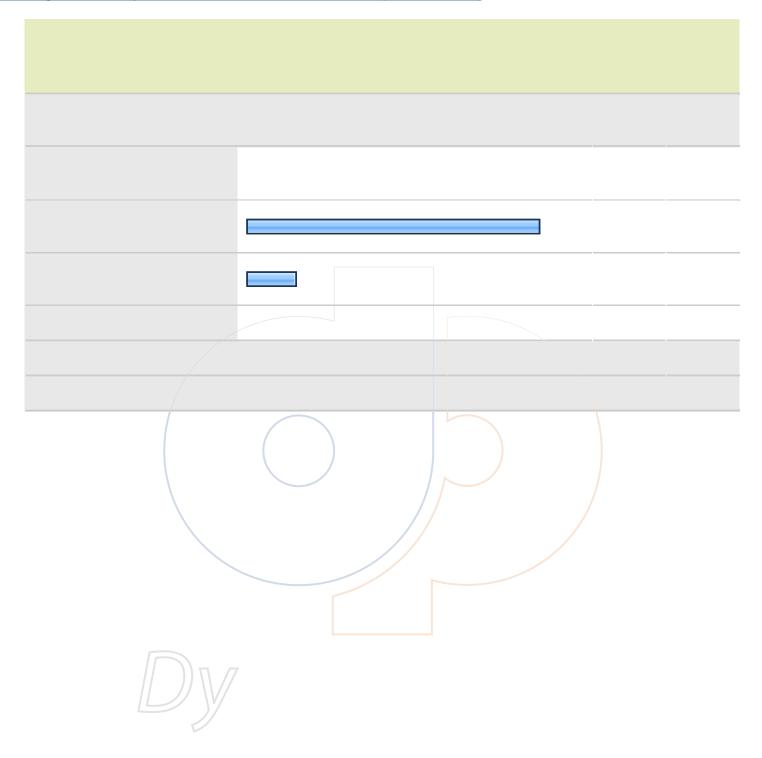


29. 31. Which statement best describes your experience with off-campus coop/internship?

	Response Percent	Response Count
Cannot judge; I did not have one.	23.3%	10
My experience was very valuable.	48.8%	2
My experience was valuable.	27.9%	1
My experience was of little value.	0.0%	
My experience was of no value.	0.0%	
	answered question	4
	skipped question	

30. 32. Which statement best describes your experience with on-campus facultydirected research, scholarly, or creative project?

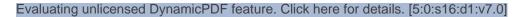
	Response Percent	Response Count
Cannot judge; I did not have one.	60.5%	26
My experience was very valuable.	18.6%	8
My experience was valuable.	16.3%	7
My experience was of little value.	4.7%	2
My experience was of no value.	0.0%	0
	answered question	43
	skipped question	0




31. 33. Which statement best describes your experience with academic advising in your major/area?

answered question









32. Questions 34-48 For each of these items, indicate the extent to which you were satisfied.


				skipped	I question	3
				answered	I question	40
48. Computer, individual and group work spaces available within University Libraries (Waterfield, Pogue and Overby)	25.0% (10)	70.0% (28)	5.0% (2)	0.0% (0)	3.20	40
47. Access to on-hand or electronic library resources	32.5% (13)	60.0% (24)	5.0% (2)	2.5% (1)	3.23	40
46 Effectiveness of library personnel in meeting your information needs	32.5% (13)	57.5% (23)	5.0% (2)	5.0% (2)	3.18	40

33. Questions 49-55 University Studies is designed to offer you a broad base of skills and knowledge and to prepare you for upper division study. Please indicate how effective University Studies at Murray State was in helping you achieve these goals.

Very effective	Effective	Ineffective	Very ineffective	Rating Average	Rating Count
			answere	ed question	39
			skippe	ed question	4







35. 90. To what extent did you participate in Residential College activities?

	Response Percent	Response Count
Did not participate	50.0%	19
Frequently	10.5%	4
Occasionally	23.7%	9
Seldom	15.8%	6
	answered question	38
	skipped question	5
Dy		

35. 90. To what extent did you participate in Residential College activities?

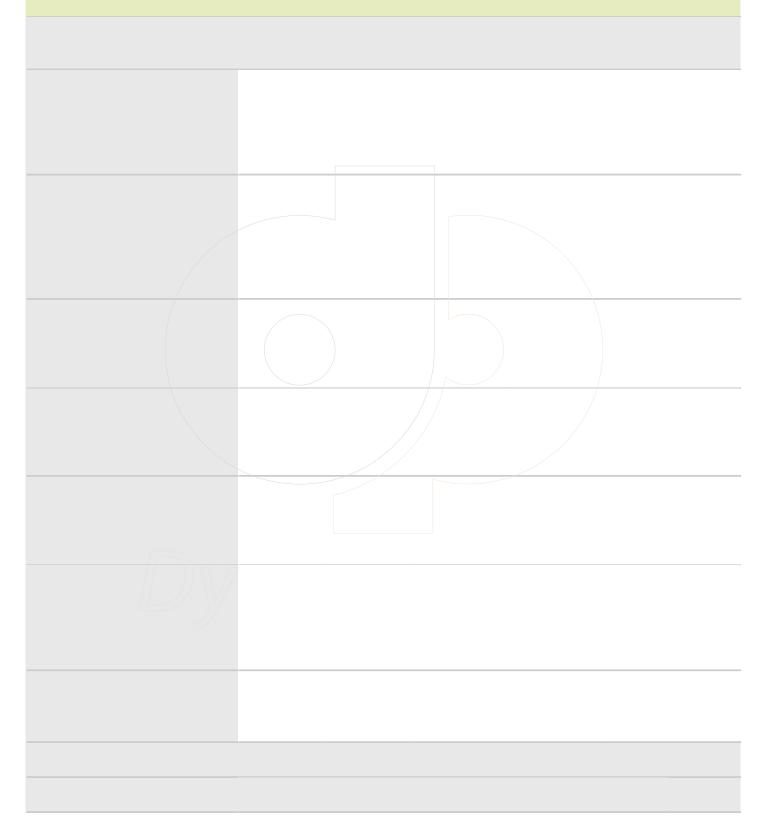
answered question	38

36. 91. Which phrase best describes your opinion of Residential Colleges? Response Response Percent Count Not familiar with Residential 44.7% 17 Colleges Very positive 7.9% 3 Positive 42.1% 16 Negative 5.3% 2 Very negative 0 0.0% answered question 38 skipped question 5

37. 92. When you graduate how many times will you have studied abroad during your university career?

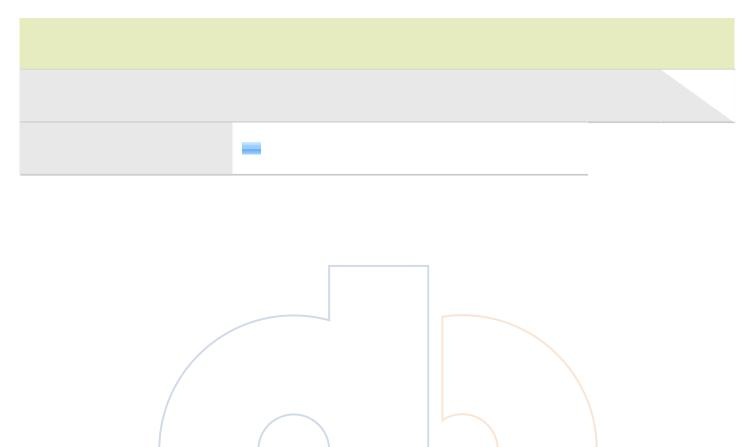
	Response Percent	Response Count
None	84.2%	32
One	7.9%	3
Two	7.9%	3
Three or more	0.0%	0
	answered question	38
	skipped question	5


38. Questions 93-102 The University has formulated ten desired "Characteristics of the Murray State University Graduate." Please indicate how effective your MSU experience was in enhancing your abilities in each area.



38. Questions 93-102 The University has formulated ten desired "Characteristics of the Murray State University Graduate." Please indicate how effective your MSU experience was in enhancing your abilities in each area.

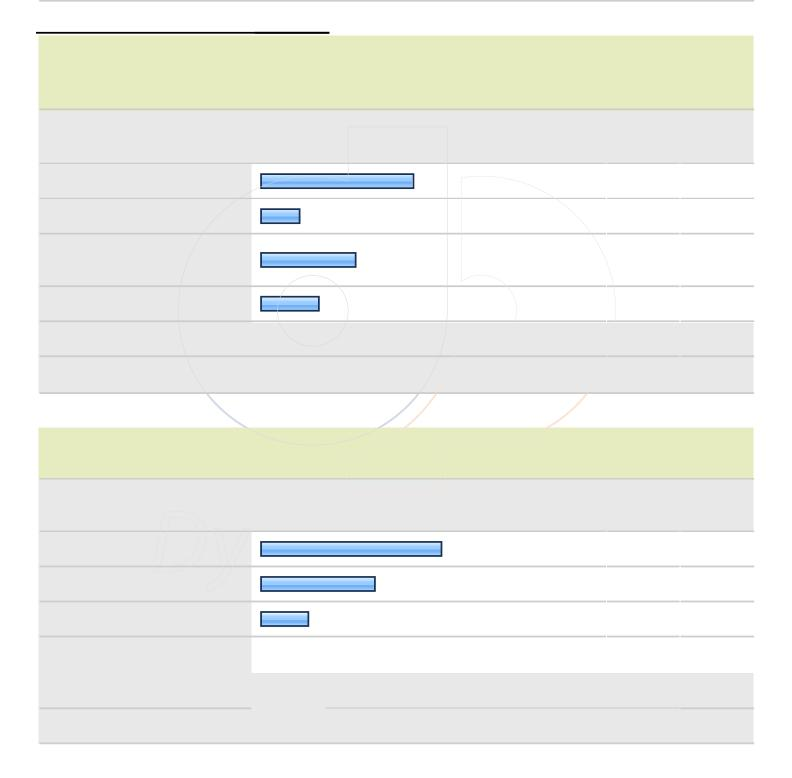
100. Understand the importance of the behaviors necessary to maintain a healthy lifestyle;	42.9% (15)	48.6% (17)	5.7% (2)	2.9% (1)	3.31	35
101. Demonstrate mastery of a chosen field of study;	37.1% (13)	60.0% (21)	0.0% (0)	2.9% (1)	3.31	35
102. Value intellectual pursuit and continuous learning in a changing world.	40.0% (14)	57.1% (20)	2.9% (1)	0.0% (0)	3.37	35
				answered	I question	35
				skipped	I question	8
DV						






41. 105. If you intend to work full-time, what do you expect your salary to be?

	Response Percent	Response Count
Above \$75,000	0.0%	
\$65,000 - \$75,000	0.0%	
\$55,000 - \$64,999	2.8%	
\$45,000 - \$54,999	5.6%	
\$35,000 - \$44,999	63.9%	2
\$25,000 - \$34,999	13.9%	
Below \$25,000	2.8%	
Does not apply	11.1%	
	answered question	3
	skipped question	




44. Feedback:	
	Response Count
	4
answered question	4
skipped question	39



<u> </u>		
<u> </u>		
<u> </u>		

Career & Technical Education (associate's)		0.0%	C
Career & Technical Education (bachelor's)		0.0%	C
Criminal Justice		 0.0%	C
Elementary School Education		0.0%	C
Health & Physical Education		0.0%	(
Interdisciplinary Early Childhood Education		0.0%	(
Learning & Behavior Disorders		0.0%	(
Middle School Education		0.0%	

Sociology			0.0%	0
History			0.0%	0
Liberal Arts			0.0%	0
French			0.0%	0
German			0.0%	0
Japanese			0.0%	0
Spanish			0.0%	0
Music			0.0%	0
Music Business			0.0%	0
Psychology			0.0%	0
Theatre		/	0.0%	0
Biology	/	 	0.0%	0
Wildlife & Conservation Biology			0.0%	0
(_))\\//				
~~~~~				
		answered	d question	0
		skipped	d question	43



0	0.0%	Integrated Studies (BIS)
0	0.0%	General Studies (associate's)
0	answered question	
43	skipped question	